

Ekko U 55(45) h Data sheet

Details

- Fireplace insert, open on three sides
- 55(45)45 Height 45 cm • 55(45)51-Height 51cm 55(45)57 - Height 57 cm
- Optional: Self-closing door
- Standard fire box inner lining: "Premium White" ٠ smooth chamotte
- High-grade cast-iron dome, all parts can be moved, ٠ adjustable between 0-90°



Ekko U 55(45)51 with guillotine front

Technical data

	Nominal heat output	9 kW
٠	Thermal output range	-
•	Efficiency	>78%
۰	Insulation thickness (with wall that does not need to be protected) (based on SILCA® 250KM)	60 mm
	Combustion air connector	Ø 125 mm
•	Recommend length of logs	33 cm
٠	Weight	210 – 230 kg
•	Heat distribution through the viewing window	70%
٠	Heat distribution, convective output	30%

Data for chimney sweep according to DIN EN 13384 (closed operation)

Triple values with nominal heat output

	ipte values with nonlinat near output	
•	Flue gas mass flow	12,6 g/s
•	Flue gas temperature	228,5°C
٠	Required delivery pressure	12 Pa
Tri	iple values for calculating ceramic flues (wood fuel)	
•	Firing power	19,8 kW
٠	Flue gas mass flow	33,7g/s
•	Flue gas temperature upstream of the connecting surface	280°C
۰	Required delivery pressure at the flue gas connector	15 Pa
•	Combustion air requirement	75,4 m³/h
•	Recommended flue length ¹	1,7 m
Da	ata for closed design	
۰	Minimum heat-emitting surface ²	3,7 m²

 Minimum heat-emitting surface² 3, 	/	/	1	r	1	Ĭ
---	---	---	---	---	---	---

¹The information regarding flue lengths is a recommendation and based on the calculation in accordance with TrOI 2020 chapter 15. The calculation is based on a medium-heavy design and a flue ratio of 360 cm².

 2 Average value based on the storage time. Dependent on the material properties and the construction thickness. Mean specific heat distribution = approx. 500 W / m^2

There may be modifications to the colour and technical details caused by ongoing developments; subject to errors and omissions. Dated: 01/2022







Optional

Standard









Accessories





Made in Germany

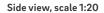
Energy efficiency 1. Federal Emissions class in accordance with (EU) 2015/1186 Control Ordinance Stage 2

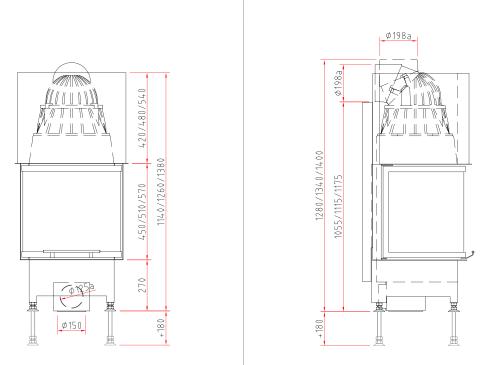




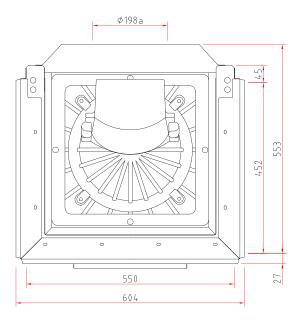
Ekko U 55(45) h Dimensional drawing

Front view, scale 1:20





Top view, scale 1:10

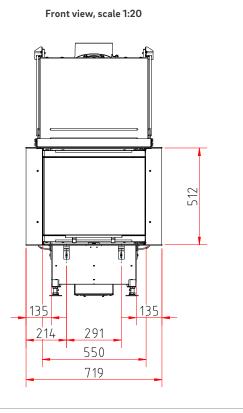


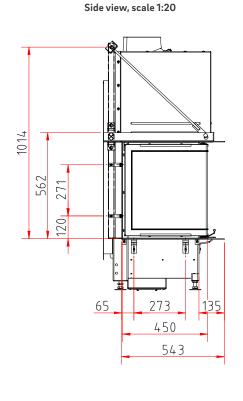
Illustrations are similar. All photos and drawings are protected by copyright. Usage or publication, even of individual details, is only permitted with our authorisation. There may be modifications to the colour and technical details caused by ongoing developments; subject to errors and omissions. Dated: 11/2019



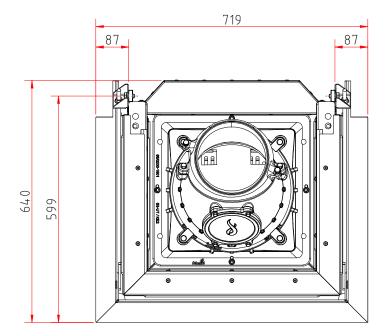
Ekko U 55(45)51 h

Dimensional drawing with frame system





Top view, scale 1:10



Illustrations are similar. All photos and drawings are protected by copyright. Usage or publication, even of individual details, is only permitted with our authorisation. There may be modifications to the colour and technical details caused by ongoing developments; subject to errors and omissions. Dated: 12/2022

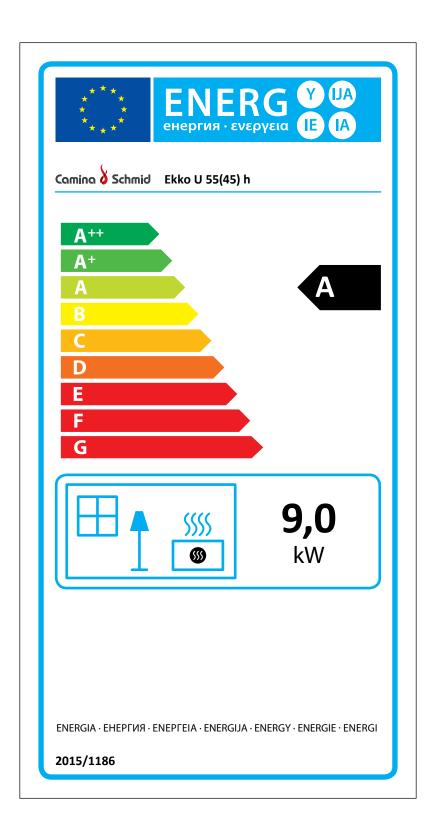


Product data sheet

Regulation (EU) 2015/1186 supplementing Directive 2010/30/EU

	Ekko U 55(45) h
Supplier's name:	Camina & Schmid Feuerdesign und Technik GmbH & Co. KG
Supplier's name:Supplier's model identifier:Energy efficiency class:Direct heat output (kW)Indirect heat output (kW):Energy efficiency index (EEI):Energy efficiency at nominal heat output (%):	Ekko U 55(45) h
Energy efficiency class:	А
Direct heat output (kW)	Camina & Schmid Feuerdesign und Technik GmbH & Co. KG Ekko U 55(45) h A A 9,0
Supplier's name: Camina & Schmid Feuerdesign und T Supplier's model identifier: Ekko U 55(45) Energy efficiency class: A Direct heat output (kW) 9,0 Indirect heat output (kW): - Energy efficiency index (EEI): 105,0 Energy efficiency at nominal heat output (%): 79,3	_
Energy efficiency index (EEI):	105,0
	A 9,0 V): – (EEI): 105,0 ninal 79,3
	Please note the reference in the assembly instructions and operating manuals!

There may be modifications to technical details caused by ongoing developments; subject to errors and omissions. Dated: 11/2021





Technical documentation for individual room heating appliances for use with solid fuels

Regulation (EU) 2015/1185 supplementary to Directive 2010/30/EU

Name and address of the manufacturer: Camina & Schmid Feuerdesign und Technik GmbH & Co. KG Model identifier: Ekko U 55(45) Equivalent models: – Test reports: DBI F 11/08/0165 Harmonised standards: EN 13229:2001/A2:2004/AC:2007 Other applied standards or technical specifications: – Indirect heating function (yes/no): no Direct thermal output: 9.0 kW Indirect thermal output: –

Properties when operating with the preferred fuel

Room heating annual efficiency ns 5%: 65

Energy efficiency index (EEI): 105.0

Fuel	Preferred fuel	Other suitable fuel(s)	ງ _s [x%]	Emissions at nominal heat output (*)				Emissions at minimum thermal output (*) (**)			
	(only one)			PM	OGC	CO	NOx	PM	OGC	CO	NO _x
				þ	[x] mg/Nm ³ (13 % O ₂)				[x] mg/Nm³ (13 % O₂)		
Wood logs, moisture content ≤ 25%	yes	no	75	40	120	1500	200	_	-	_	-
Wood logs, moisture content < 12%	no	no	-	-	_	-	-	_	-	_	-
Other wood-like biomass	no	no	-	-	-	-	-	-	-	-	-
Non-wood-like biomass	no	no	-	_	_	-	-	_	_	_	-
Anthracite and dry charcoal	no	no	-	-	_	-	-	-	-	_	-
Hard coal coke	no	no	-	_	_	-	-	_	-	_	-
Low-temperature coke	no	no	-	_	_	-	-	-	-	_	-
Bituminous coal	no	no	-	-	_	-	-	-	-	_	-
Lignite briquettes	no	no	-	-	_	-	-	-	-	_	-
Peat briquettes	no	no	-	-	-	-	-	-	-	-	-
Briquettes made from a mixture of fossil fuels	no	no	_	_	_	-	_	_	-	_	-
Other fossil fuels	no	no	-	-	_	-	-	-	-	_	-
Briquettes made from a mixture of biomass and fossil fuels	no	no	-	_	-	-	-	-	-	_	-
Other mixture of biomass and solid fuels	no	no	-	_	-	-	_	_	-	-	-

(*) PM = particulate matter, OGC = organic gaseous compounds, CO = carbon monoxide, NO_x = nitrous oxides (**) Only required when using correction factors F(2) or F(3).

There may be modifications to the technical details caused by ongoing developments; subject to errors and omissions. Dated: 01/2022



Technical documentation for individual room heating appliances for use with solid fuels

Regulation (EU) 2015/1185 supplementary to Directive 2010/30/EU

Thermal output	0.01111	Type of thermal output / Room temperature control	
 Nominal heat output P_{nom} 	9.0 kW	(please select one)	
 Minimum heat output P_{min} 	_	 One-stage thermal output, no room temperature control 	yes
Auxiliary power consumption		 Two or more stages, no room temperature control 	no
 At nominal heat output el_{max} At minimum heat output el_{min} 	-	 Room temperature control by a mechanical thermostat 	no
 In standby mode el_{se} 	_	 with electronic room temperature control 	no
- Ju		 with electronic room temperature control and daytime control 	no
Fuel efficiency (based on the calorific value (NCV))		 with electronic room temperature control and weekday control 	no
- Fuel efficiency at nominal heat output , $\eta_{\mbox{\tiny throw}}$	79.3 %		
- Fuel efficiency at minimal heat output, $\eta_{\mbox{\tiny tunin}}$	_	Other controls (more than one answer is possible)	
Power requirement of the pilot flame		 Room temperature control with presence detection 	no
 Power requirement of the pilot flame (if present), P_{pilot} 	_	 Room temperature control with detection of open windows 	no
		 With remote control option 	no

Specific precautions for assembly, installation or maintenance

Please refer to the information in the installation and operating instructions!

There may be modifications to the technical details caused by ongoing developments; subject to errors and omissions. Dated: 01/2022